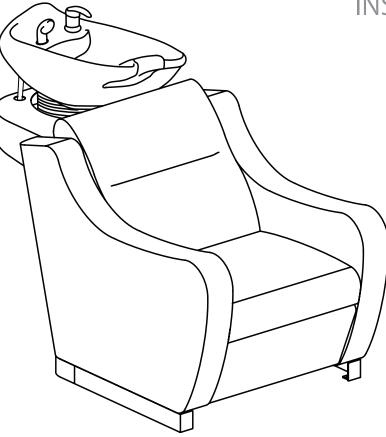
# Arcadian 7849 INSTRUCTION MANUAL



ΕN

DIR | www.dirsalonfurniture.uk |





Product Introduction	3
Warranty	4
Assembly Instructions	5
List of Parts	5
_Tools Necessary	8
_Instructions	9
Plumbing Instructions	16
_Wall Plumbing	17
_Floor Plumbing	18
Floor Anchor Instructions	19
Assembly Complete	21
Aftercare Instructions	22
Contact Us	23

Please read the operation manual before using the product.

Please put the operation manual in the place easy for you to read and you can read it at any time.



#### PRODUCT INTRODUCTION

Product Name: Arcadian Product Code: 7849

Thank you for placing your order with the DIR. Our materials inc. faux leather etc, are specially sourced to provide quality and performance, as well as meeting UK/EU safety regulations to ensure customer satisfaction.

All of our backwashes are produced with strong resilient faux leather, tested by our manufacturer to ensure strength, memory, heat resistance and stain proofing. We also fit our backwash with fire-retardant, pre-moulded memory foam to ensure continual use and sustained durability, as well as a heavy duty hydraulic base we offer a one year warranty to ensure customer confidence in our products and our compa-





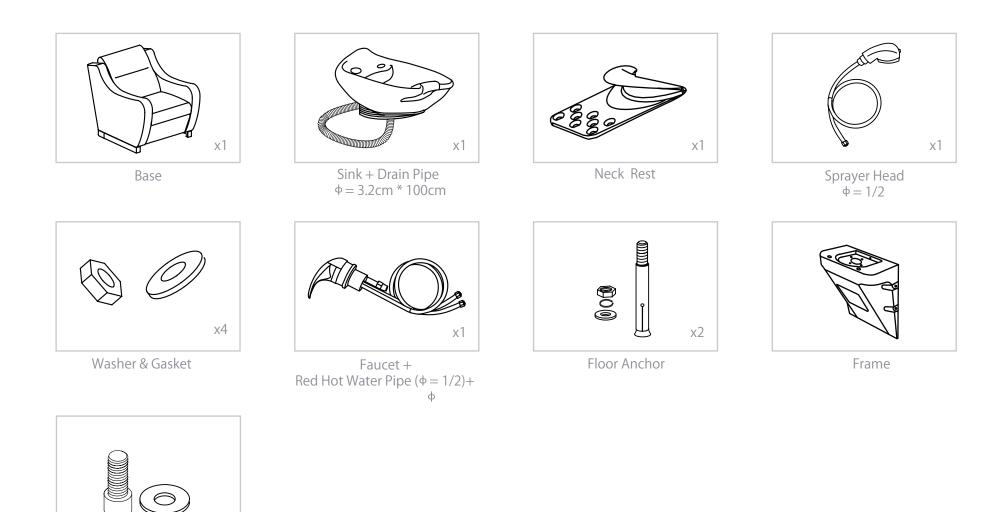
The warranty period is one year. DIR warrants to you, the original buyer, that goods shall be free of defects in material and/or workmanship attributable to manufacture for one year from date of buyer's receipt of product. Damage resulting from improper handling after merchandise is received, or from exposure to weather or extreme atmospheric conditions is not covered by the warranty.

For any other information please contact our support team:

DIR BIRMINGHAM	DIR LONDON	DIR NEW YORK	DIR COLOGNE	DIR IRELAND	DIR CHINA
66 Rea Street South Birmingham B5 6LB UK  Tel: +44(0)121 6434777  Email: sales@dirgroup.co.uk	Unit 1 River Road Business Park 33 River Road, Barking Greater London IG11 0DA UK  Tel: +44(0)20 8591 9310  Email: sales.london@dirgroup.co.uk	24 Woodward Ave. Suite C Queens, NY 11385 USA  Tel: +1 (718)628-6668 +1 (800)728-2008  Email: sales@dirsalonfurniture.com	Konrad-Adenauer-Straße 25 50996 Köln Germany  Tel: + 49 (0) 221 4678 0417  Email: sales@dirgroup.de	Unit 5 Block E, Riverview Business Park, Nangor Road, Dublin 12 Republic of Ireland  Tel: +353 (01) 429 7969  Email: sales.ireland@dirgroup.ie	广东伊众健康科技有限公司 Guangdong Yizhong technology co Ltd 地址: 广东顺德龙江龙峰大道38号  全国统一热线: +400 865 5603  邮箱: sales@dirchina.cn



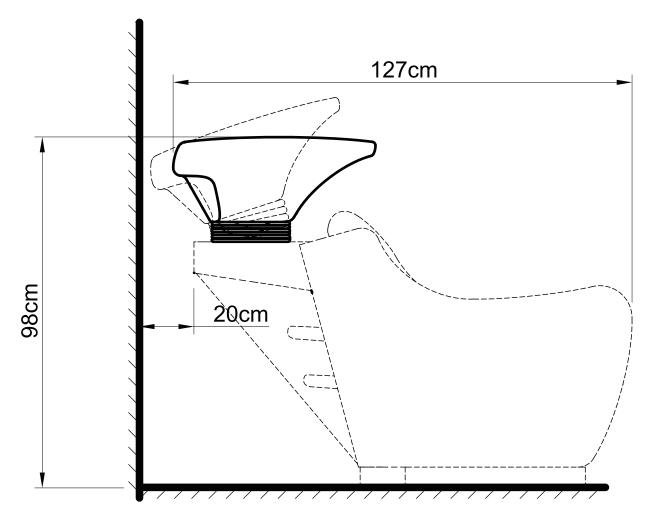
#### ASSEMBLY INSTRUCTIONS List of Parts



х4

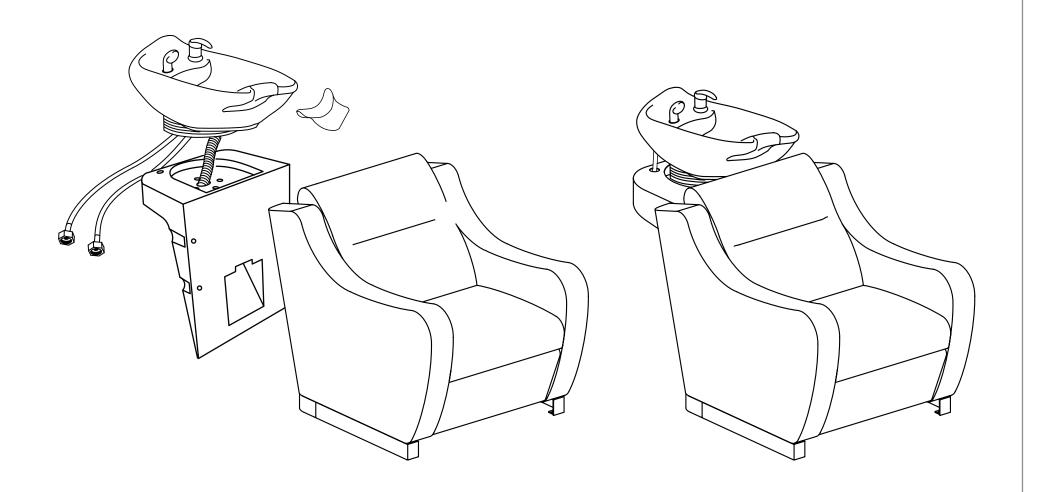


Please leave minimum 20cm of space measuring from finished wall to the back of the sink to allow sink's tilting position.



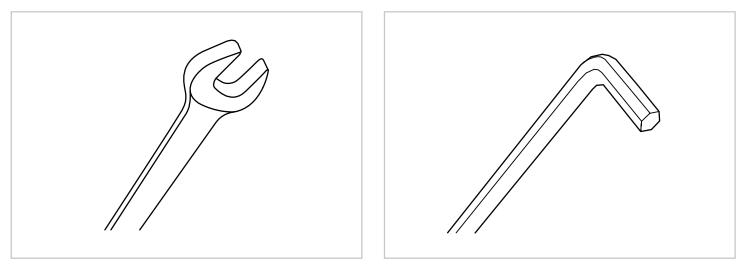


# ASSEMBLY INSTRUCTIONS



# ASSEMBLY INSTRUCTIONS Tools Necessary



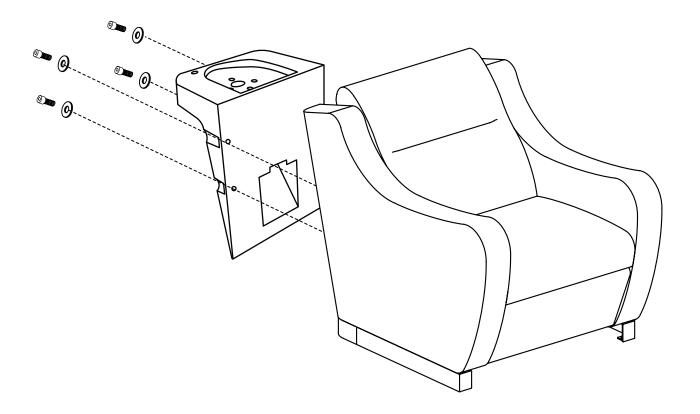


14mm Spanner (included)

6mm Alley Key (included)



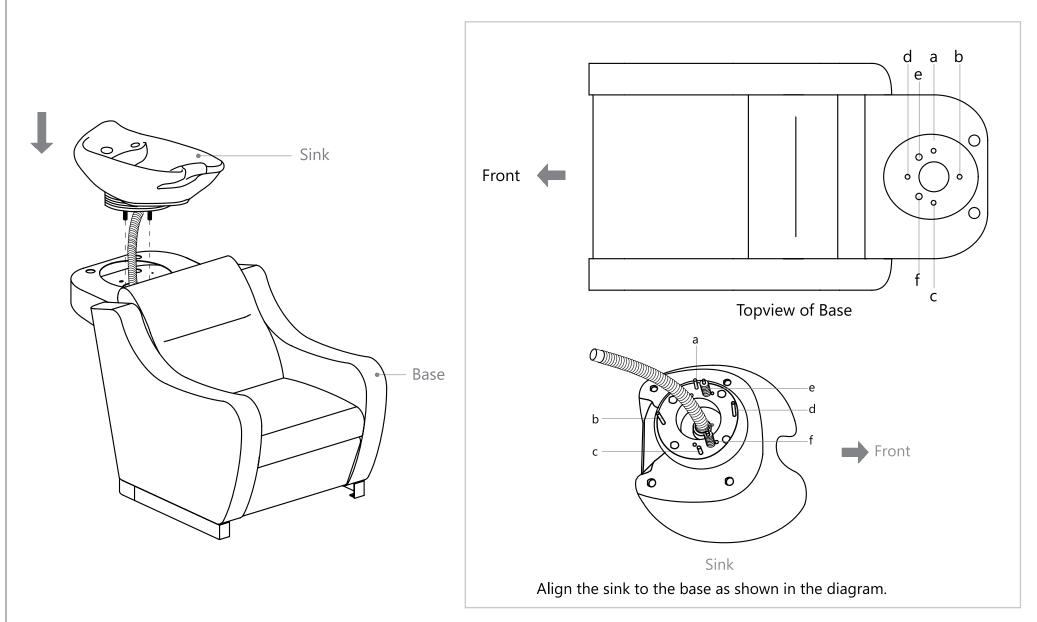
# ASSEMBLY INSTRUCTIONS



Secure the Cover on the back of the backwash.

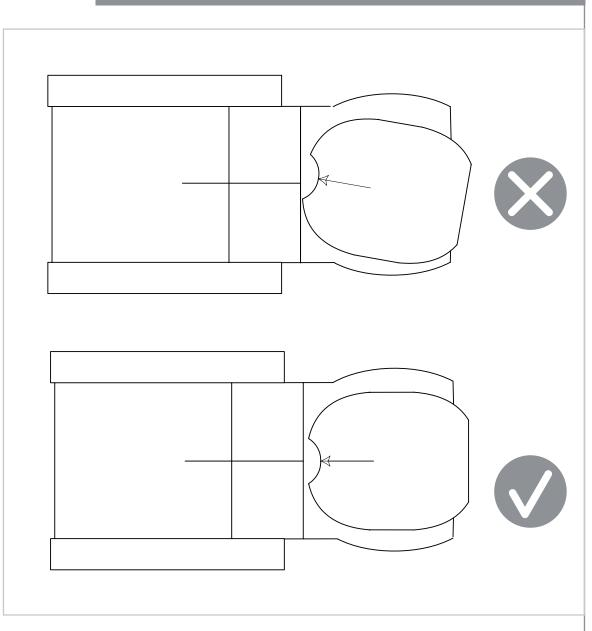
#### ASSEMBLY INSTRUCTIONS Sink Assembly Instruction

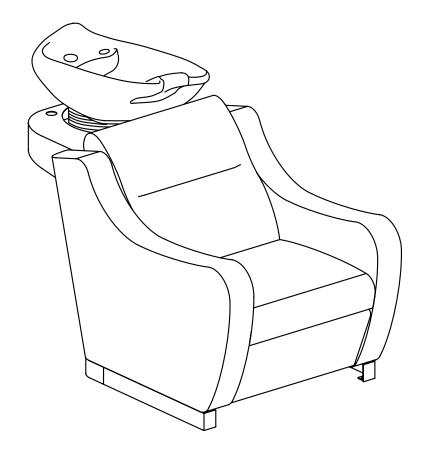






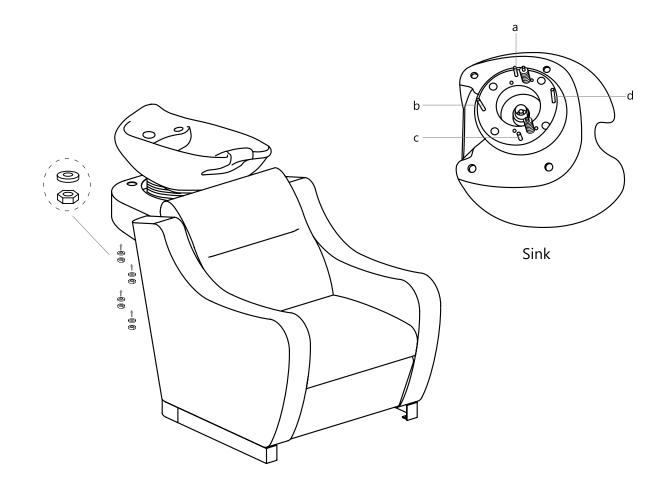
# ASSEMBLY INSTRUCTIONS





#### ASSEMBLY INSTRUCTIONS Sink Assembly Instruction

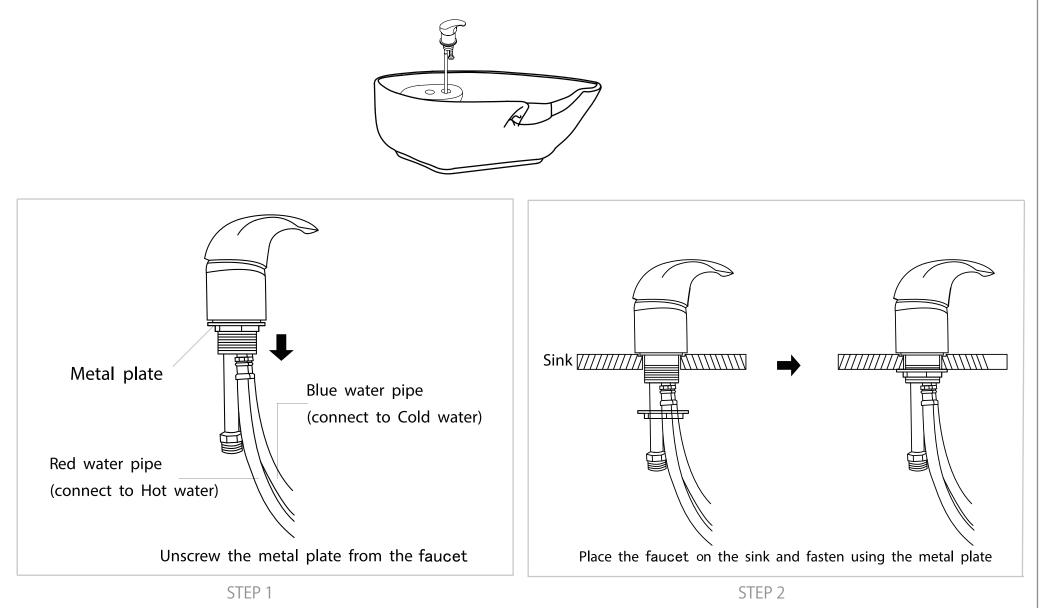




Undo the access panel by twisting clockwise then using the 4\* 14mm washers & gaskets provided fasten the sink to the base.

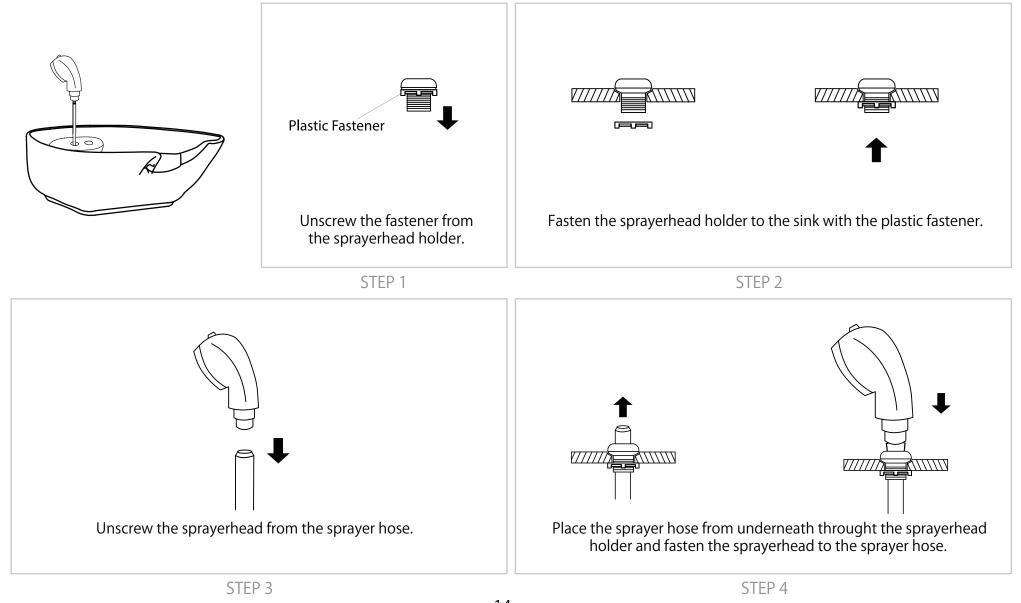


#### ASSEMBLY INSTRUCTION Faucet Assembly Instruction



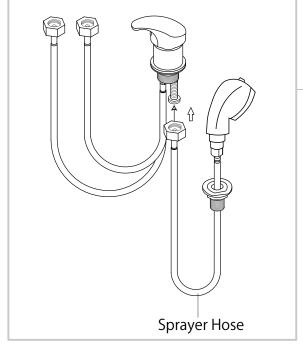
#### ASSEMBLY INSTRUCTIONS Sprayerhead Assembly Instruction



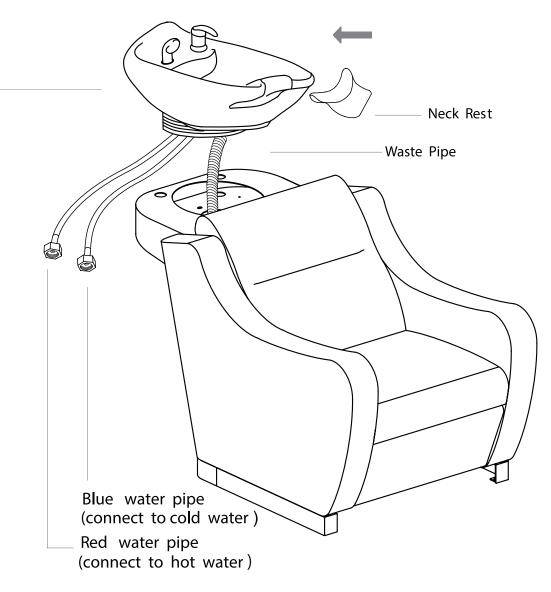




# ASSEMBLY INSTRUCTIONS



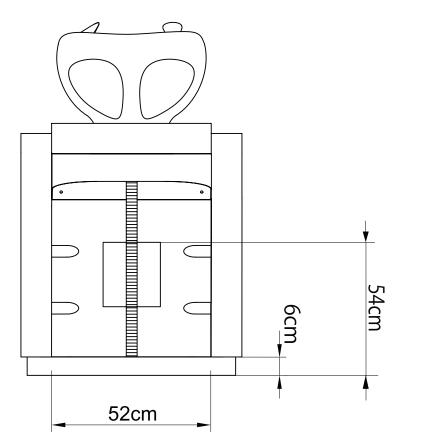
Connect to sprayer hose to the tap shown in the diagram.



# PLUMBING INSTRUCTIONS



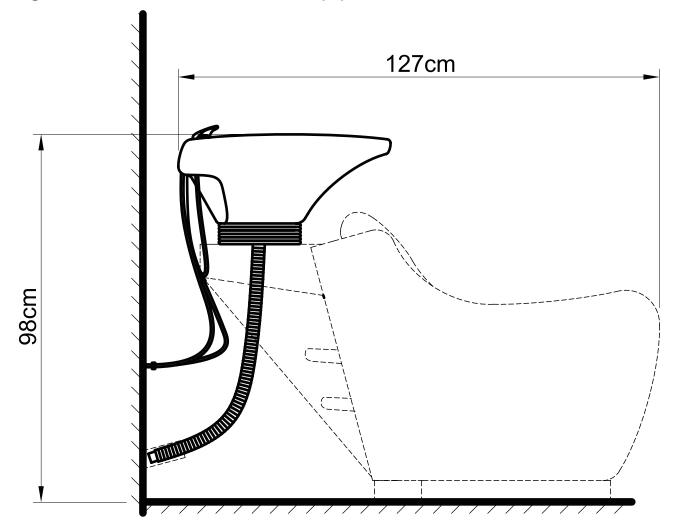
Plumbing setup: \*removable back panel to route both water supply lines and make all connections.





### PLUMBING INSTRUCTIONS Wall Plumbing

#### Wall plumbing setup: Circle opening on removable back for drain pipe exit

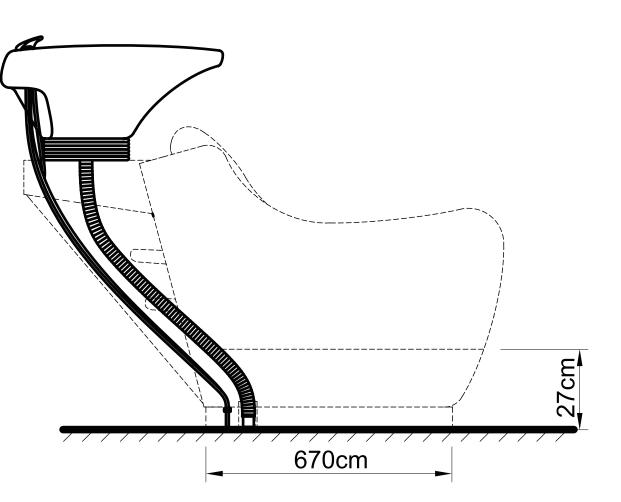


### PLUMBING INSTRUCTIONS Floor Plumbing

Floor plumbing setup:

All connection pipes are enclose within the base unit.

Water supply lines are routed into the unit via circle opening on the back of the base.

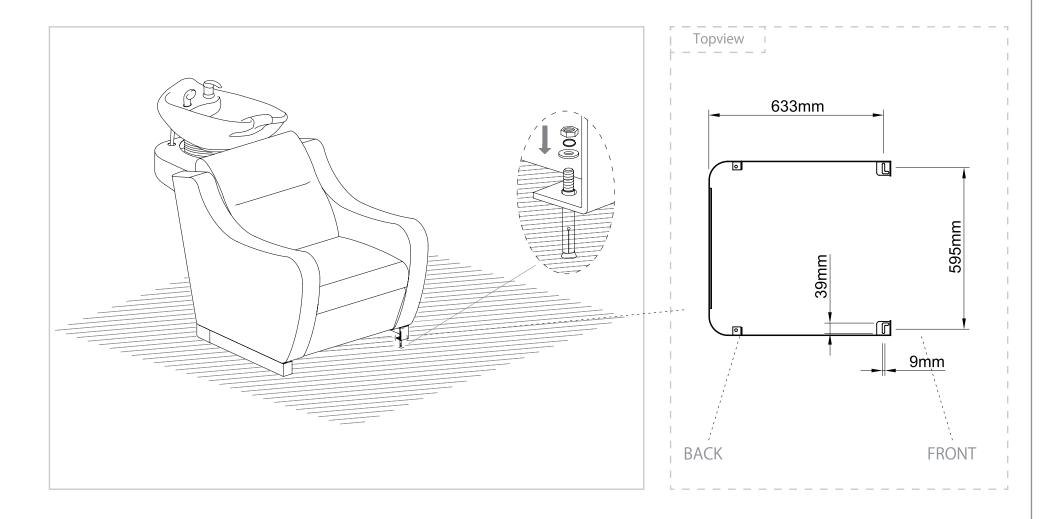






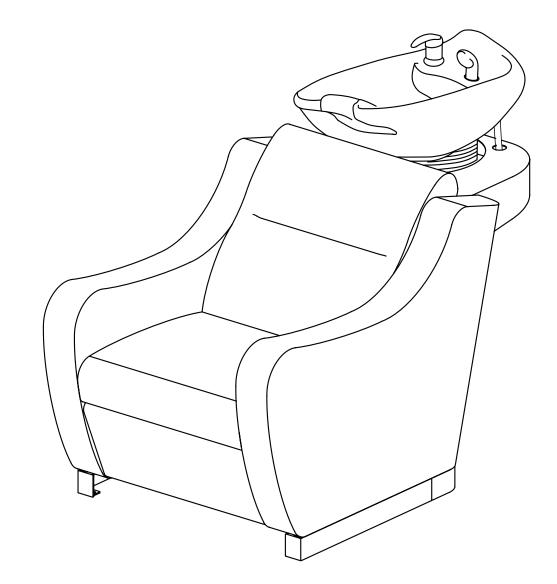
# FLOOR ANCHOR INSTRUCTIONS

#### Secure the backwash on the floor by the provided floor anchors.



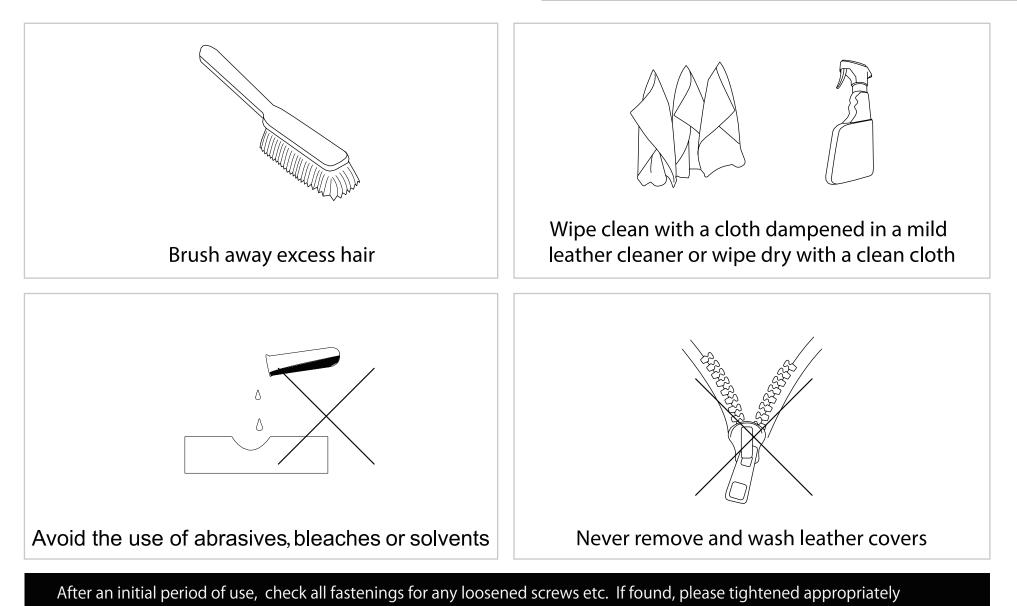
# ASSEMBLY COMPLETE







#### AFTERCARE INSTRUCTIONS



# CONTACT US



DIR BIRMINGHAM (HEADQUATERS)	DIR NEW YORK	DIR IRELAND
66 Rea Street South Birmingham B5 6LB UK Sales: +44(0)800 085 3667 Customer Service: +44(0)121 6433877 Fax: +44(0)121 6333291 Email: sales@dirgroup.co.uk Website: www.dirsalonfurniture.uk	24 Woodward Ave. Suite C Queens, NY 11385 USA Sales: +1 (718)628-6668 +1 (800)728-2008 Fax: +1 855-628-5168 Email: sales@dirsalonfurniture.com Website: www.dirsalonfurniture.com	Unit 5 Block E Riverview Business Park Nangor Road Dublin 12 Republic of Ireland Sales: +353 (01) 429 7969 Email: sales.ireland@dirgroup.ie Website: www.dirgroup.ie
DIR LONDON	DIR COLOGNE	DIR CHINA
Unit 1 River Road Business Park 33 River Road, Barking Greater London IG11 0DA UK Sales: +44(0)20 8591 9310 Fax: +44(0)20 8594 4147 Email: sales.london@dirgroup.co.uk Website: www.dirsalonfurniture.uk	Konrad-Adenauer-Straße 25 50996 Köln Germany Sales: + 49 (0) 221 / 88888.128 Fax: + 49 (0) 221 / 88888.122 Email: sales@dirgroup.de Website: www.dirgroup.de	广东伊众健康科技有限公司 Guangdong Yizhong technology co Ltd 广东顺德龙江龙峰大道38号 全国统一热线: +400 865 5603 邮箱: sales@dirchina.cn 官网: www.dirchina.cn

If you have any enquires regarding the product warranty, please contact our customer services team.

# www.dirsalonfurniture.uk

Copyright © 2019 Dream In Reality Co Ltd - All Rights Reserved